

HEARTH US ELECTRICS PRICE BOOK Effective: July 9, 2024



IEARTH US Adpbn1-Elec-US-24A

REVISED: August 12, 2024

Please export price book spreadsheet from Napoleon's Dealer Portal for the most current content and prices.

TABLE OF CONTENTS

4

BUILT-IN ELECTRIC FIREPLACES

- 4 **NEW** Luminex Series
- 5 NEW Elevation Series
- 6 CLEARion Elite Series
- 7 Trivista Primis Series
- 8 Astound Built-In
- 9 Element Series
- 10 Ascent Electric Series
- 11 Cineview Series
- 12 **NEW** Astound FlexMount Series

13

WALL HANGING

- **13** Stylus Series
- 14 Alluravision Slimline Series
- 15 Trivista Pictura Series
- 16 Entice Electric Fireplace
- 17 Allure Vertical Series

18
ELECTRIC FIREPLACE
MANTEL PACKAGES

20 LOG SETS

18 Essential Series

20 Woodland Series

21

Product Returns and Minimum Advertised Price (Map) Policies



Prices listed in US dollars. Napoleon strives for accuracy and the information in this Price Book reflects the information available at the time of publication. Occasionally, product specifications are updated or prices change without notice due to circumstances beyond our control. A correction notice will be issued if inaccuracies occur. The most current version of the Price Book can always be accessed through the dealer portal on my.napoleon.com. Wolf Steel Ltd reserves the right to make changes to prices and products without notice.



Luminex Electric Fireplace





NEFL65LCD-3SV

- > Up to 10,000 BTU's and 3,000 Watts
- > 2 Year Warranty
- > Hardwired only 120V or 240V
- > LCD technology to create lifelike flame patterns
- > Built-in speakers so each flame has its own unique sound
- > Beach Fire logs & Woodland media kit included 6 flame colors,
- 13 ember bed colors and 13 top light colors
- Premium remote included with Napoleon Home App compatibility
- > Optional wall mount controller with black or white front
- > Programmable 7-day preset timer

STEP 1 - LUMINEX ELECTRIC FIREPLACE MODEL (MANDATORY - CHOOSE BASE UNIT)	
Product Description	NEFL65LCD-3SV
Luminex Electric Fireplace	\$4,599 NEFL65LCD-3SV
STEP 2 - MEDIA KITS AND GLASS KITS (OPTIONAL)	
Product Description	NEFL65LCD-3SV
Log Kit - Standard Birch Logs, Mineral Rocks	\$839 BLKXL
Media - Mineral Rocks	\$380 MRKXL
Media - Glass Beads: Amber (MKBA), Black (MKBK), Blue (MKBB), Clear (MKBC), Topaz (MKBT) (Recommended 2 kits - 38/50, 3 kits - 62/74)	\$90
Media - Black Crystals (Must order quantities of each part indicated in brackets)	\$110 (5) G497-0004 + (3) G497-0007
STEP 3 - ADDITIONAL PARTS AND ACCESSORIES (OPTIONAL)	
Electric Wallmount Controller for Built-in Fireplaces with optional Black or White cover	\$99 W370-0317

Elevation Electric Fireplace







NEFB42H-MF

FEATURES

NEFB36H-MF

- > Up to 10,000 BTU's
- > 2 Year Warranty
- > 120/240V and 1,500/3,000 Watts (hardwire only)
- > Triple Layer Flame Technology Mirrors Real Fire Dynamics
- > Premium Glowing Split Oak Logs Included
- > 1 Piece Finishing Trim Included

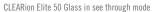
- > Premium Remote Included
- > ECO and BOOST Mode
- Orange and Yellow Flame Colors
- > 13 Top Light and Ember Bed Color Options
- Napoleon Home Mobile App Control Offers Unlimited Customization
- > Voice Control Integration

STEP 1 - ELEVATION ELECTRIC FIREPLACE MODELS (MANDATORY - CHOOSE BASE UNIT)			
Product Description	NEFB36H-MF	NEFB42H-MF	
Elevation Electric Built-in Electric Fireplace	\$2,449 NEFB36H-MF	\$2,999 NEFB42H-MF	
STEP 2 - ADDITIONAL PARTS AND ACCESSORIES (OPTIONAL)			
Product Description	NEFB36H-MF	NEFB42H-MF	
Electric Wallmount Controller for Built-in Fireplaces with optional Black or White cover	\$99 W370-0317	\$99 W370-0317	

CLEARion™ Elite Series









CLEARion Elite 50 Glass in semi-transparent mode



CLEARion Elite 50 Glass in opaque mode

- > Up to 10,000 BTU's and 3,000 Watts
- > Privacy Glass Feature
- > 2 Year Warranty
- > See Through Patented Technology
- > Log Set with Topaz Glass and Crystal Media Included
- > Flame/Heat Adjustment

- > Can be Hardwired 120V or 240V
- > Multi-Color Ember Bed
- Simple Framing Specifications
- > Heaters Operate Independently from Each Side
- > Full Feature Remote Control

STEP 1 - CLEARION" ELITE ELECTRIC FIREPLACE MODELS (MANDATORY - CHOOSE BASE UNIT)			
Product Description	NEFBD50HE	NEFBD60HE	
CLEARion" Elite Built-in Electric Fireplace	\$2,499 NEFBD50HE	\$2,899 NEFBD60HE	
STEP 2 - MEDIA KITS AND GLASS KITS (OPTIONAL)			
Product Description	NEFBD50HE	NEFBD60HE	
Surround - For 2" X 4" Wall Installation, Black (Two Sides)	\$359 NEFBD50HE-DTRM	\$409 NEFBD60HE-DTRM	
Surround - For 2" X 4" Wall Installation, Stainless Steel (Two Sides)	\$409 NEFBD50HE-SS-DTRM	\$509 NEFBD60HE-SS-DTRM	
Surround - For 2" X 8" Wall Installation, Stainless Steel (Two Sides)	\$459 NEFBD50HE-SS-TRIM	N/A	
Media - Glass Embers: Amber (MKGA), Black (MKGK), Blue (MKGB), Clear (MKGC), Topaz (MKGT), Red (MKGR)	\$90	\$90	

Trivista™ Primis Series







NEFB50H-3S\

NEFB60H-3S\

- > Up to 10,000 BTUs and 3,000 Watts
- > 2 Year Warranty
- > 1, 2 or 3 Sided View
- > Hardwire to 120V or 240V

- > Combination of Northern Woods Log Set and Crystal Media
- > Multi-Color Ember Bed
- > Flame/Heat Adjustment
- > Full Feature Remote Control

STEP 1 - TRIVISTA" PRIMIS ELECTRIC FIREPLACE MODELS (MANDATORY - CHOOSE BASE UNIT)		
Product Description	NEFB50H-3SV	NEFB60H-3SV
Trivista Primis Built-in Electric Fireplace	\$2,199 NEFB50H-3SV	\$2,299 NEFB60H-3SV

Astound Built-in Electric Fireplace











NEER50AR

NEFB62AB

N

- > Up to 10,000 BTU's and 3,000 Watts
- > 2 Year Warranty
- > Can be Hardwired 120V or 240V
- Extra large viewing area to enjoy flames featuring realistic spark effect
- > Unique flip-down glass design for easy media changes
- > Beach Fire logs & Woodland media kit included

- Frameless finishing flange or adjustable trim both included in the box
- > Orange, yellow and combined flame colors
- Premium remote included with Napoleon Home App compatibility
- > Wall mount controller optional with black or white front
- > Voice control capabilities (Google Home, Alexa)

STEP 1 - ASTOUND LINEAR BUILT-IN PREMIUM SERIES FIREPLACE MODELS	S			
Product Description	NEFB50AB	NEFB62AB	NEFB74AB	NEFB96AB
Astound Built-in Electric Fireplace	\$2,699 NEFB50AB	\$2,999 NEFB62AB	\$3,299 NEFB74AB	\$3,799 NEFB96AB
STEP 2 - MEDIA KITS AND GLASS KITS (OPTIONAL)				
Product Description	NEFB50AB	NEFB62AB	NEFB74AB	NEFB96AB
Log Kit - Standard Birch Logs, Mineral Rocks	\$509 BLKM	\$669 BLKL	\$839 BLKXL	\$839 BLKXL
Media - Mineral Rocks	\$309 MRKM	\$329 MRKL	\$380 MRKXL	\$380 MRKXL
Media - Glass Beads: Amber (MKBA), Black (MKBK), Blue (MKBB), Clear (MKBC), Topaz (MKBT) (Recommended 2 kits for 50/62, 3 kits for 74/96)	\$90	\$90	\$90	\$90
Black Crystals (Must order quantities of each part indicated in brackets)	\$68 (3) G497-0004 (2) G497-0006	\$68 (2) G497-0004 (1) G497-0005 (2) G497-0007	\$78 (3) G497-0005 (3) G497-0006	\$110 (5) G497-0004 (3) G497-0007
STEP 3 - ADDITIONAL PARTS AND ACCESSORIES (OPTIONAL)				
Product Description	NEFB50AB	NEFB62AB	NEFB74AB	NEFB96AB
Electric Wallmount Controller for Built-in Fireplaces with optional Black or White cover	\$99 W370-0317	\$99 W370-0317	\$99 W370-0317	\$99 W370-0317

Element[™] Series







NEFB36H-BS

NEFB42H-BS

- > Up to 10,000 BTU's
- > Up to 3,000 Watts
- > 2 Year Limited Warranty
- > Vivid Flame Effect
- > Self-Trimming
- > Plug-In or Hardwire 120V/240V

- > Multi-Function Remote Included
- > Thermostatic Function
- Top Light in 7 Color Settings
- > 7pc Oak Log Set Included (NEFB42H-BS only)
- > Resin log set included (NEFB36H-BS)

STEP 1 - ELEMENT ELECTRIC FIREPLACE MODELS (MANDATORY - CHOOSE BASE UNIT)			
Product Description	NEFB36H-BS	NEFB42H-BS	
Element Built-in Electric Fireplace	\$1,149 NEFB36H-BS-1	\$1,499 NEFB42H-BS-1	
STEP 2 - ADDITIONAL PARTS AND ACCESSORIES (OPTIONAL)			
Product Description	NEFB36H-BS	NEFB42H-BS	
Finishing Trim - 5" Black, 4 Sided, can be installed as 3 Sided	\$159 NEFB36H-BS-TRIM	\$209 NEFB42H-BS-TRIM	

Ascent[™] Electric Series







NEFB33H

NEFB40H

- > Up to 9,000 BTU's
- > 2 Year Warranty
- > 2,650 Watts
- > Plug-In or Hardwire 120V/240V
- > Ultra Bright LED Lights

- > WHISPER QUIET Fan and Heater
- > NIGHT LIGHT
- > Realistic Brick Panels, Log Set and Glowing Embers
- > Self-Trimming Flange

ASCENT ELECTRIC SERIES		
Product Description	NEFB33H	NEFB40H
Ascent Built-in Electric Fireplace	\$1,499 NEFB33H	\$1,879 NEFB40H

Cineview[™] Series







NEFB26H

NEFB30H

- > 5,000 BTU's
- > 1 Year Warranty
- > 1,500 Watts
- > Plug In or Hardwire
- > Logs and Black Crystal Media

- > ECO Mode: Heater at Half Heat
- > Boost Mode: Heater at Max Heat with Accelerated Fan Speed
- > 7 Ember Bed Color Options
- > Orange, Blue and Multi-Color Flame Options
- > Touch Screen Control Panel

STEP 1 - CINEVIEW [®] ELECTRIC FIREPLACE MODELS (MANDATORY - CHOOSE BASE UNIT)			
Product Description	NEFB26H	NEFB30H	
Cineview Built-In Electric Fireplace	\$749 NEFB26H	\$899 NEFB30H	
STEP 2 - ADDITIONAL PARTS AND ACCESSORIES (OPTIONAL)			
Product Description	NEFB26H	NEFB30H	
Finishing Trim - 5" Black, 4 Sided, can install as 3 Sided	\$159 NEFTK2636	\$209 NEFTK3040	
Finishing Trim - 5" Black, 4 Sided, can be installed as 3 Sided, Zero Clearance, for Wood Box	\$139 NEFTK30BK-3828	\$159 NEFTK30BK-4432	

Astound FlexMount Electric Fireplace









NEFL50AB

NEFL7

FEATURES

- > Up to 10,000 BTU's and 3,000 Watts
- > 2 Year Warranty
- > Plug in 120V or can be hardwired 120/240V
- Extra large viewing area to enjoy flames featuring realistic spark effect

NEFL62AB

- > Beach Fire logs & Woodland media kit included
- Edge Panels and trim are included for fully recessed installations

- > Orange, yellow and combined flame colors
- Premium remote included with Napoleon Home App compatibility
- > Wall mount controller optional with black or white front
- > Works with Google Home and Alexa
- Can be wall mounted, partially recessed or fully recessed
 3-sided, 2-sided or 1-sided installation options

STEP 1 - ASTOUND FLEXMOUNT SERIES FIREPLACE MODELS			
Product Description	NEFL50AB	NEFL62AB	NEFL74AB
Astound FlexMount Electric Fireplace	\$2,059	\$2,369	\$2,679
	NEFL50AB	NEFL62AB	NEFL74AB
STEP 2 - MEDIA KITS AND GLASS KITS (OPTIONAL)			
Product Description	NEFL50AB	NEFL62AB	NEFL74AB
Log Kit - Standard Birch Logs, Mineral Rocks	\$439	\$439	\$509
	BLKS	BLKS	BLKM
Media - Mineral Rocks	\$209	\$209	\$309
	MRKS	MRKS	MRKM
Media - Glass Beads: Amber (MKBA), Black (MKBK), Blue (MKBB), Clear (MKBC), Topaz (MKBT) (Recommended 2 kits - 38/50, 3 kits - 62/74)	\$90	\$90	\$90
	MKBA	MKBA	MKBA
Media - Black Crystals (Must order quantities of each part indicated in brackets)	\$42 G497-0004 (2) + G497-0007	\$42 G497-0004 (2) + G497-0006	\$52 G497-0004 (2) + G497-0007 (2)
Electric Wallmount Controller for Built-in Fireplaces with optional Black or White cover	\$99	\$99	\$99
	W370-0317	W370-0317	W370-0317

Stylus[™] **Series**









NEFP32-5019W-IOT - Cara Elite NEFP32-5019W - Cara

NEFP32-5320BW - Steinfeld

- > Up to 5,000 BTUs
- > 2 Year Warranty
- > Combination of Birch Log Set and Crystal Media
- > 1,500 Watts
- > Remote Control Included
- > Dual USB Charger Ports
- > Shelf with Accent Light
- > Seven Flame Color Settings

- > Seven Ember Bed Color Settings
- > 53" Wide Wood Surround (Steinfeld)
- > 59" Wide Wood Surround (Cara, Cara Elite)
- > Smart Technology Integration (Cara Elite)
- > Weather & Information Display (Cara Elite)
- Auto-Off Timer (Cara Elite)
- > Voice Control Integration (Cara Elite)

STEP 1 - STYLUS ELECTRIC FIREPLACE MODELS (MANDATORY. CHOOSE BASE UNIT.)		
Product Description		
Stylus Cara Elite Electric Fireplace	\$1,399 NEFP32-5019W-IOT	
Stylus Cara Electric Fireplace	\$999 NEFP32-5019W	
Stylus Steinfeld Electric Fireplace	\$999 NEFP32-5320BW	

Alluravision™ Slimline Series





NEFL42CHS-1 - Slim

- > Up to 5,000 BTU's
- 2 Year Warranty
- > Crystal Clear Cube Ember Bed
- > WHISPER QUIET Blower with Boost Function
- > Simply Plugs into 120V Outlet
- > Can be Hardwired 120V
- › Ultra Slim Design

- > Yellow, Orange, Blue or Combined Flame Color Options
- > Can be Fully Recessed into the Wall or Easily Hung
- LED Lighting
- > Touch Screen Control Panel
- > Multi-Color Ember Bed and NIGHT LIGHT
- > Paintable Cord Cover

STEP 1 - ALLURAVISION" SLIMLINE ELECTRIC FIREPLACE MODELS (MANDATORY - CHOOSE BASE UNIT)		
Product Description	NEFL42CHS-1	
Alluravision Slimline Electric Fireplace	\$799 NEFL42CHS-1	

Trivista™ Pictura Series







NEFL50H-3SV

NEFL60H-3SV

- > Up to 5,000 BTUs and 1,500 Watts
- > 1 Year Warranty
- Flame/Heat Adjustment
- > Mixture of Large and Small Crystal Media
- > Multi-Color Flames

- > Multi-Color Ember Bed
- > Smoky Side Glass
- > Full Feature Remote Control
- > Large Digital Display

STEP 1 - TRIVISTA" PICTURA ELECTRIC FIREPLACE MODELS (MANDATORY - CHOOSE BASE UNIT)			
Product Description	NEFL50H-3SV	NEFL60H-3SV	
Trivista Pictura Wall Hanging Electric Fireplace	\$799 NEFL50H-3SV	\$999 NEFL60H-3SV	
STEP 2 - ADDITIONAL PARTS AND ACCESSORIES (OPTIONAL)			
Product Description	NEFL50H-3SV	NEFL60H-3SV	
Log Kit - Standard Birch Logs, Rocks	\$169 NEF-BLRAK50	\$209 NEF-BLRAK60	
Log Kit - Standard Driftwood Logs, Rocks	\$169 NEF-DRAK50	\$209 NEF-DRAK60	

Entice Electric Fireplace













NEFL36CFH

FL42CFH

NEFL50CFH

NEEL GOOGH

FEATURES

- > Up to 5,000 BTU's
- > 2 Year Warranty
- > Simply Plug into a 120V Outlet
- > Can be Hardwired 120V
- > 10 flame and ember bed colors

- > Remote Control Included
- > Wall Mount, Partial and Fully Recessed Installations
- > Touch Control Panel
- > Pre-set flame and ember bed color combinations
- › Optional Log Sets Available

STEP 1 - ENTICE" ELECTRIC FIREPLACE MODELS (MANDATORY - CHOOSE BASE UNIT)					
Product Description	NEFL36CFH	NEFL42CFH	NEFL50CFH	NEFL60CFH	NEFL72CFH
Entice Electric Fireplace	\$699 NEFL36CFH-1	\$879 NEFL42CFH-1	\$1,149 NEFL50CFH-1	\$1,399 NEFL60CFH-1	\$1,599 NEFL72CFH-1
STEP 2 - ADDITIONAL PARTS AND ACCESSORIES (0)	PTIONAL)				
Product Description	NEFL36CFH	NEFL42CFH	NEFL50CFH	NEFL60CFH	NEFL72CFH
Log Kit - Standard Birch Logs, Rocks	\$119 NEF-BLRAK42	\$119 NEF-BLRAK42	\$169 NEF-BLRAK50	\$209 NEF-BLRAK60	\$239 NEF-BLRAK72
Log Kit - Standard Driftwood Logs, Rocks	\$119 NEF-DRAK42	\$119 NEF-DRAK42	\$169 NEF-DRAK50	\$209 NEF-DRAK60	\$239 NEF-DRAK72
Media - Glass Embers: (Amber (MKGA), Black (MKGK), Blue (MKGB), Clear (MKGC), Red (MKGR), Topaz (MKGT))	\$90	\$90	\$90	\$90	\$90

Allure[™] **Vertical Series**







NEFVC32H

NEFVC38H

- > Up to 5,000 BTU's
- > 1,500 Watts
- > 1 Year Warranty
- > Simply Plugs into 120V Outlet
- > Wall Mount or Partially Recessed
- > Ultra Slim Design
- > Blue, Orange, Yellow or Multi Color Flames

- > LED Side Accent Lighting
- > Flame Speed Adjustment
- > Multiple Ember Bed Color Options
- > Multi Function Remote Control
- > Can be Hardwired
- > Paintable Cord Cover

STEP 1 - ALLURE" VERTICAL ELECTRIC FIREPLACE MODELS (MANDATORY - CHOOSE BASE UNIT)		
Product Description		
Allure Vertical Prestige 32 Electric Fireplace	\$399 NEFVC32H	
Allure Vertical Prestige 38 Electric Fireplace	\$649 NEFVC38H	

Essential[™] **Series**







BELLA FEATURES

- > Walnut finish
- > Electronic media compartment with wire management system
- > Soft closing doors with decorative metal handles and
- > metal legs
- > Rustic design

HAYWORTH FEATURES

- > Rustic Long Board finish
- > Electronic media compartment with wire management system
- > Soft closing doors with decorative metal handles
- > Rustic charm

STEP 1 - ESSENTIAL" SERIES MANTEL PACKAGES (MANDATORY - CHOOSE BASE UNIT)			
Product Description			
The Bella Electric Mantel Package	\$1,349 NEFP26-3120WN		
The Hayworth Electric Mantel Package	\$1,499 NEFP30-3620RLB		
Note: Essential Series Mantel Packages are shipped in two boxes.			

Essential[™] **Series**







CHARLOTTE FEATURES


- > Mahogany finished top with Antique White finished body
- > Top and bottom molding with a whitewashed base
- > Electronic media compartment with wire management system
- > Soft closing doors with decorative metal door knobs
- > Traditional Farmhouse design

FRANKLIN FEATURES

- > Weathered oak finish and industrial metal accents
- Electronic media compartment with wire management system
- > Soft closing doors with decorative metal door handles
- > Mid-Century modern

STEP 1 - ESSENTIAL" SERIES MANTEL PACKAGES (MANDATORY - CHOOSE BASE UNIT)		
Product Description		
The Charlotte Electric Mantel Package	\$1,899 NEFP30-3820AW	
The Franklin Electric Mantel Package	\$1,999 NEFP30-3020RK	

Woodland™ Series









NEFI18H

NEEI34H


FEATURES

- > Up to 5,000 BTU's
- > 1 Year Limited Warranty
- > Hand Painted Resin Log Set
- > High Intensity LED Lights
- > Flame/Heat Adjustment

- > Safe to Touch
- > Can be Hardwired
- > Projected Flame Effect
- > Remote Control Included

STEP 1 - WOODLAND ELECTRIC LOG SET MODELS (MANDATORY - CHOOSE BASE UNIT)		
Product Description		
Woodland 18 Electric Log Set	\$599 NEFI18H	
Woodland 24 Electric Log Set	\$699 NEFI24H	
Woodland® 27 Electric Log Set	\$799 NEF127H	













24 Napoleon Road, Barrie, Ontario, Canada L4M 0G8 103 Miller Drive, Crittenden, Kentucky, USA 41030 7200 Trans Canada Highway, Montreal, Quebec, Canada H4T 1A3

PHONE: 1-888-721-7253 hearthsales@napoleon.com